
Stockland - Wattle Park

House and Land Starting from: \$679,019 Bed: 4 Bath: 2 Car: 1 - 2





Stockland Wattle Park | Secure land with just a 5% deposit*



Bordering the tranquil Werribee River and only 33km from Melbourne CBD, Wattle Park is an inspiring community in the sought-after area of Tarneit. Enjoy quality home designs, green open spaces, transport links and education options, with much more on the horizon, including three proposed local parks and walking trails. Wattle Park is a dream destination for you and your growing family to live the lifestyle you desire.

Perfectly positioned close to retail amenities, Wattle Park is located within 8km of 5 existing shopping centres plus a proposed local town centre just 1.2km away. Families will be also well catered for with numerous established early learning centres, primary schools and secondary schools only a short drive away, along with plans for a proposed government school 1km north of the community.



Rahul Malik M7 Real Estate - Director

M +61 0477013797

E rahul@mseven.au

Stockland - Wattle Park

Address: **85-87 Sewells Road, Tarneit, Vic 3029** Expected Completion: **Contact us** Project Size: **Contact us** Type: **House and Land** Project Status: **Contact us**



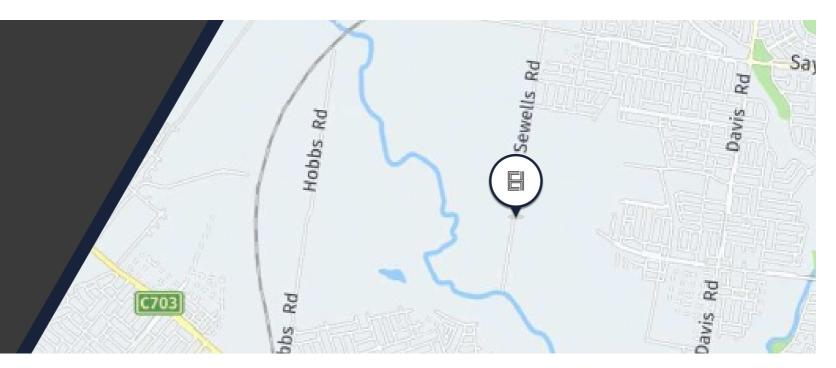
More Renders

All pictures shown are for illustration purpose only. Floorplans are not meant to be scaled. Availability, AUD or CNY pr (bases on BOC exchange rate) displayed is correct at the time this poster was prepared. No financial or legal advice provided.

Stockland - Wattle Park

House and Land Starting from: \$679,019 Bed: 4 Bath: 2 Car: 1 - 2

Address: 85-87 Sewells Road, Tarneit, Vic 3029 Suburb: Tarneit Location: Melbourne South West



Educations

 Good News Lutheran College Primary School Non-government TOP 19% ICSEA 1086 	3.12 KM	
Amenties		
 Dana Fashion 	1.5 KM	
 Royal Swagger Night Pt 	1.99 KM	
 Mukhwas 	2.1 KM	
 Cellarbrations 	2.35 KM	
 Foodease 	2.35 KM	
 Kmart 	2.35 KM	
 Feast on Asian Supermarket 	2.35 KM	
 ALDI Süd 	2.39 KM	


Tarneit demographics

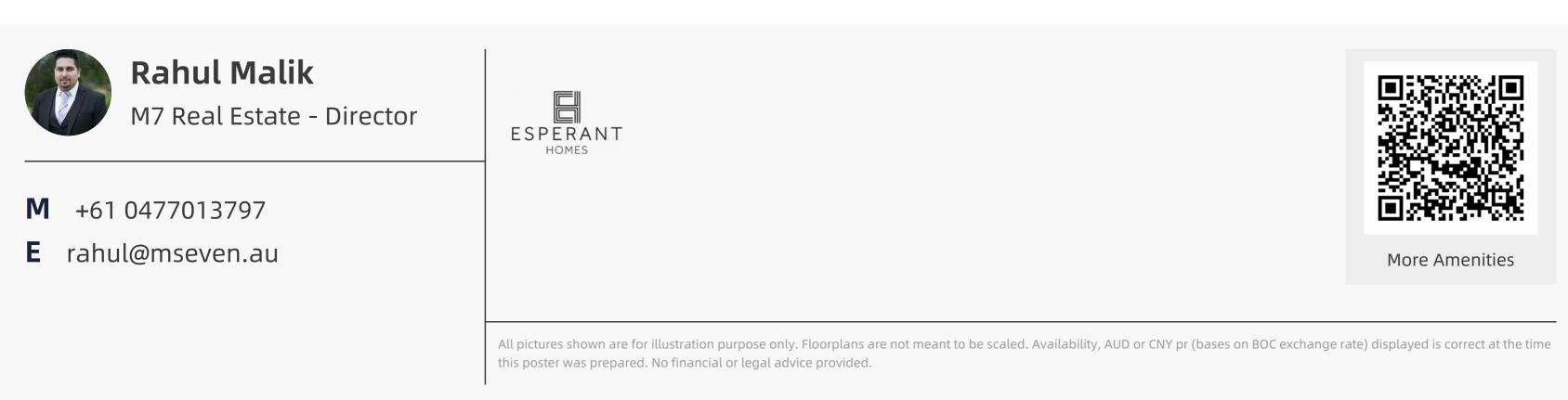
Population	129,888	31				
Tarneit	Total	Median Age				
Famliy	32,901	1.1	ren			
Tarneit	Total	Average Child				
People	57.3%	31.9%	I			
Tarneit	Married	Never Married				
Laguage	11.3% (14700)5.1% (6599)	4.4% (5735)			
Tarneit	Punjabi	Hindi	Urdu			
Tarneit Housing Statistics						
Type	6,596	10,926	19,206			
Tarneit	Own Outright	Rented	With Loans			
Vehicle	12,747	16,257	7,102			
Tarneit	Only 1	2 Cars	3 Cars or more			

Occupation	94.5%	5.5%
Tarneit	Occupied	Unoccupied

Tarneit Culture

Occuration





Stockland - Wattle Park

House and Land Starting from: \$679,019 Bed: 4 Bath: 2 Car: 1 - 2

Address:85-87 Sewells Road, Tarneit, Vic 3029 Suburb:Tarneit Location:Melbourne South West



Featured Units	Lot/Unit	Туре	Price	Size	Storeys	Status
Varnish Road	Lot 311 Breede 18	Bed: 4 Bath: 2 Car: 2	\$679,019	Land: 313sqm House: 166.15sqr	Single Storey n	Available



Rahul Malik M7 Real Estate - Director

M +61 0477013797

E rahul@mseven.au

ESPERANT HOMES



More Floorplans

All pictures shown are for illustration purpose only. Floorplans are not meant to be scaled. Availability, AUD or CNY pr (bases on BOC exchange rate) displayed is correct at the time this poster was prepared. No financial or legal advice provided.